



HOT WORK TOOL STEELS

Available Product Variants

Long Products* Plates Open Die Forgings

Product Description

BÖHLER W300 ISODISC is a 5% chromium steel and corresponds to material number 1.2343 (X37CrMoV5-1). This common tool steel has good hot toughness as well as a high hot hardness and a high resistance against heat-checkings. The combination of these properties makes it a standard choice in extrusion, forging and low-pressure die casting. This material is also available as W300 ISOBLOC which is a remelted grade with improved cleanliness, homogeneity and toughness.

Process Melting

Airmelted

Properties

- > Toughness & Ductility: good
- > Wear Resistance: good
- > Machinability: very high
- > Hot Hardness (red hardness): good
- > Polishability: good
- > Thermal conductivity: good
- > Micro-cleanliness: good

Applications

- > Extrusion
- > High Pressure Die-Casting
- > Progressive Forging (Hatebur)
- > Forging Applications
- > Rolls
- > Hotrunner systems
- > Forging (Hot / Semi-hot)
- > Injection Molding
- > Mechanical Engineering
- General Components for Mechanical Engineering
- > Shearing / Machine Knives
- > Gravity / Low Pressure Die-Casting
- > Press Hardening / Hot Stamping
- > Fasteners, Bolts, Nuts
- > Machine knife (for producers)
- Tool Holders (milling, drilling, turning & amp; chucks)

Technical data

Material designation	
1.2343	SEL
X37CrMoV5-1	EN
T20811	UNS
H11	AISI
SKD6	JIS

Standards		
	4957	EN ISO
	G4404	JIS



^{*)} Presented data refer exclusivly to long products. Please observe the detailed explanations at the end of the data sheet (pdf).





Chemical composition (wt. %)

	۱	1.4		l 🗸	1,,
C	Si	Mn	Cr	Мо	V
0.38	1.10	0.40	5.00	1.20	0.40

Material characteristics

	High temperature strength	High temperature toughness	High temperature wear resistance
BÖHLER W300	**	***	**
BÖHLER W300	**	***	**
BÖHLER W302	***	***	***
BÖHLER W302	***	***	***
BÖHLER W303	***	***	***
BÖHLER W320	***	**	***
BÖHLER W350	***	****	***
BÖHLER W360	****	***	****
BÖHLER W400	**	****	**
BÖHLER W403	***	***	***

Delivery condition

Annealed			
Hardness (HB)	max. 229		
Hardened and Tempered			
Hardness (HRC) 40 to 55 bars hardened and tempered (BHT)			
Hardened and Tempered			
Hardness (HRC)	30 to 44		



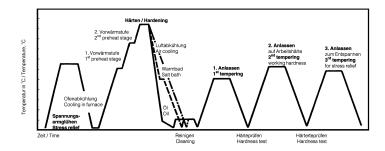




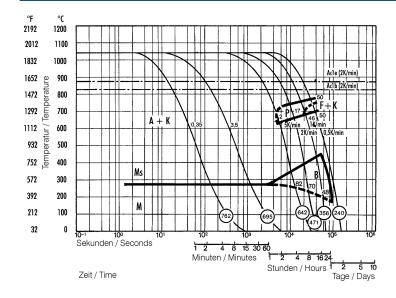
Heat treatment

Annealing			
Temperature	750 to 800 °C 1,382 to 1,472 °F	Holding time 6 to 8 hours. Slow, controlled furnace cooling at 10 to 20° C/h (50 to 68 °F/hr) to approx. 600° C (1112°F), further cooling in air.	
Stress relieving			
Temperature 600 to 670 °C For stress relief after extensive machining or for complicated tools. Holding time tool size after complete heating 2 - 6 hours in neutral atmosphere. Slow furnace			
Hardening and Te	empering		
Temperature	1,000 to 1,030 °C 1,832 to 1,886 °F	Holding time after temperature equalization: 15 to 30 minutes; Quenching: Oil, salt bath (500 - 550°C [932-1022°F]), air, vacuum; After hardening, tempering to the desired working hardness (see tempering chart).	

Heat treatment sequence



Continuous cooling CCT curves



Austenitising temperature: 1030°C (1886°F) Holding time: 15 minutes

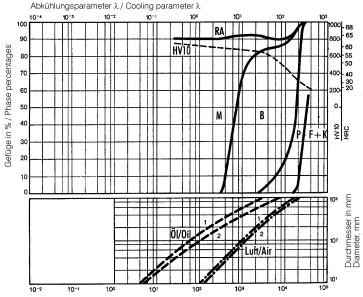
O Vickers hardness 2...46 phase percentages 0.35...3.5 cooling parameter, i.e. duration of cooling from 800 - 500°C (1472-932°F) in s x 10^{-2} 5...0.5 K/min cooling rate in K/min in the 800 - 500°C (1472-932°F) range







Quantitative phase diagram



A. Austenite B... Bainite

F... Ferrite

K... Carbide

M... Martensite P... Perlite

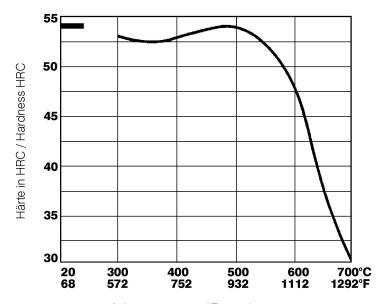
RA... Retained austenite

1... Edge or face

2... Core

Kühlzeit von 800°C auf 500°C in Sek. / Time of cooling from 800°C to 500°C (1472-932°F) in seconds

Tempering chart



Anlasstemperatur / Tempering temperature

Tempering:

Slow heating to tempering temperature immediately after hardening (time in furnace 1 hour for each 0,787 inch (20 mm) of workpiece thickness but at least 2 hours / cooling in air).

It is recommended to temper at least twice.

A third tempering cycle for the purpose of stress relieving may be advantageous.

1st tempering approx. 86°F (30°C) above maximum secondary hardness.

2nd tempering to desired working hardness.

The tempering chart shows average tempered hardness values.

3rd for stress relieving at a temperature 86 to 122°F (30 to 50°C) below highest tempering temperature.

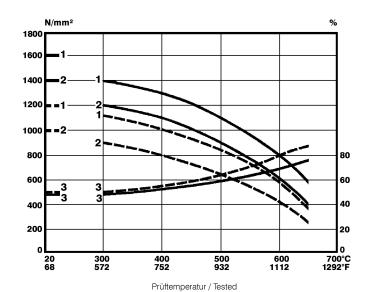
Hardening temperature: 1020°C (1868°F) Specimen size: square 50 mm







Hot strength chart



heat treated 1600 N/mm² heat treated 1200 N/mm²

1... Tensile strength N/mm²

2... 0.2% proof stress N/mm²

3... Reduction of area %

Physical Properties

Temperature (°C °F)	20 68
Density (kg/dm³ lb/in³)	7.8 0.28
Thermal conductivity (W/(m.K) BTU/ft h °F)	24.9 14.39
Specific heat (kJ/kg K BTU/lb °F)	0.46 0.1099
Spec. electrical resistance (Ohm.mm²/m 10 ⁻⁴ Ohm.inch²/ft)	0.52 2.46
Modulus of elasticity (10 ³ N/mm ² 10 ³ ksi)	215 31.18

Thermal Expansions between 20°C | 68°F and ...

Temperature (°C °F)	100 212	200 392	300 572	400 752	500 932	600 1,112	700 1,292
Thermal expansion (10 ⁻⁶ m/(m.K) 10 ⁻⁶ inch/inch.°F)	11.5 6.4	12 6.7	12.2 6.8	12.5 6.9	12.9 7.2	13 7.2	13.2 7.3

Long Products: For additional specifications and technical requirements, please contact our regional voestalpine BÖHLER sales companies.

Open Die Forgings: Product Variant may differ in terms of melting process, technical data, delivery, and surface condition as well as available product dimensions. Please contact the business unit Open Die Forgings of voestalpine BÖHLER Edelstahl GmbH & Co KG.

Sheet & Plates: Product Variant may differ in terms of melting process, technical data, delivery, and surface condition as well as available product dimensions. Please contact voestalpine BÖHLER Bleche GmbH & Co KG.

The data contained in this brochure is merely for general information and therefore shall not be binding on the company. We may be bound only through a contract explicitly stipulating such data as binding. Measurement data are laboratory values and can deviate from practical analyses. The manufacture of our products does not involve the use of substances detrimental to health or to the ozone layer.

voestalpine BÖHLER Edelstahl GmbH & Co KG

Mariazeller Straße 25 8605 Kapfenberg, AT T. +43/50304/20-0 E. info@bohler-edelstahl.at https://www.voestalpine.com/bohler-edelstahl/de/

